Liquidation Receiver – Report From January 1, 2025 to March 31, 2025

To Customers, Creditors and Parties in Interest to Euro Pacific Intl. Bank, Inc., the Entity on Liquidation

Wigberto Lugo Mender, Esq., (hereinafter "Receiver" or "Trustee") hereby informs all interested parties to the liquidation process of Euro Pacific Intl. Bank, Inc., (hereinafter "EPIB") on the work and transactions for the entity on liquidation for the period from **January 1, 2025 to March 31, 2025**.

A. Cash and Assets Identified and Available for Liquidation: 1

At the date of this report, the Trustee has completed the reconciliation of most of the bank accounts reported on the date of the Joint Order for Liquidation. Refer to **Exhibit 1** attached for a description of the cash accounts as of the Liquidation Order date and their disposition.

Cash transactions on these accounts can be summarized as follows: Refer to Exhibit 2

Categories	Amount
Cash Received June 30, 2022 to March 31, 2025	\$ 48,613,316
Add: Interest Earned and Received	518,897
Subtotal	\$ 49,132,213
Less: Interim Disbursements	1,033,791
Total Cash Balances as of March 31, 2025	\$ 48,098,422

Additional noncash assets reported by the entity at the time of the Joint Order for Liquidation are still being reconciled and will be reported once these are confirmed.

Receipts and Disbursement During the Reporting Period (January 1, 2025, to March 31, 2025) are as follows:

Case receipts during the reporting period are mainly related to the accrual of interest over the funds in custody by the trustee. Interest accrued during the reporting period was in the amount of \$223,305.

¹ Unless stated otherwise, all transactions and balances are reported in U.S. dollars, and some balances are subject to changes due to market pricing variations of the corresponding assets (e.g. foreign currency). The total amount under the control of the Purchaser via acquired subsidiaries is subject to reconciliation.

Actual Disbursements and Distributions During the Reporting Period (January 1, 2025, to March 31, 2025):

Actual disbursements during the reporting period are mainly related to liquidation expenses as detailed in the liquidation order, including the services rendered by the undersigned and additional costs incurred on operations.

Categories	Jan 1,	2025 - Mar 31, 2025
Receipts		
Interest Income Earned	\$	225,247
Total Receipts		225,247
Disbursements		
Computer and Internet Expenses		2,240
Withholding Tax		3,888
Professional Fees - Other		2,426
Receiver – Trustee Fees - Net of Tax Withholding		59,193
Total Disbursements		67,746
Net Operating Cash Received	\$	157,501

B. Outstanding obligations and Balances due to Customers:

While the review of supporting documentation to validate outstanding obligations due to customers participating in the liquidation process remains in process, the trustee has substantially identified the pools of claims that will participate as **Eligible Customers**.

Eligible Customers to this liquidation are those who have expressly "opted-out" to be excluded from the transfer of the assets and liabilities to the assuming entity in accordance with the processes established for such purpose by EPIB, as provided in the Joint Order for Liquidation entered on August 9, 2022, on the Liquidation and Dissolution Plan executed by EPIB on September 6, 2022, and in the agreement entered on September 22, 2022, by EPIB, QENTA, INC., G-Commerce DMCC and Responsible Gold Trading DMCC.

To this date, customers that requested to be excluded from the transfer of the assets and liabilities to the assuming entity and that initiated wire transfers to withdraw their deposits prior to the transfer of assets hold accounts in the aggregate estimated amount of \$18.5M. (see Footnote 1, Page 1)

These wire transfers do not take into account **121** incoming wires received at Novo Banco from June 2022 to September 2023, primarily from third-party senders, with some transfers originating from accounts with the same name. The aggregate amount received was approximately **\$800,000**. (see Footnote 1, Page 1)

Notwithstanding these estimates, any distribution by the Trustee to customers and creditors of EPIB will be subject to the filing of proof of claims following the procedures adopted by the Commissioner under **Circular Letter No. CIF CC-2024-001**. Copy of this Circular Letter can be found at the liquidation portal trustee@epbprliquidation.com.

C. Receiver – Trustee Compensation:

I certify that I have complied and remitted that request for compensation billed for the services rendered in this case this in compliance with the Agreement for Professional Services and Billing Guidelines required by the Commissioner of Financial Institutions of Puerto Rico and the Puerto Rico Fiscal Agency and Financial Advisory Authority. Refer to **Exhibit 3**.

D. Status of Liquidation Process

The notice of liquidation required by OCIF liquidation guidelines has just been remitted. A designated website portal has been established to channel all communications regarding this liquidation process as well as documents and correspondence relevant to your claim.

For questions or obtaining additional information please use the contact information detailed below:

• Email: trustee@epbprliquidation.com

• Mailing Address: P.O Box 11492

1498 AVE FD ROOSEVELT STE 5B Guaynabo, Puerto Rico 00968

• Domain: https://epbprliquidation.com/

Attestation

I, Wigberto Lugo Mender, certify that I have reviewed the information and statements detailed above as well as all related attachments and that these are true and correct to the best of my knowledge and belief.


Wigberto Lugo Mender, Esq. CPA

Acknowledged and subscribed before me by Wigberto Lugo Mender, of legal age, married, in his capacity as appointed Receiver-Trustee of the Euro Pacific International Bank, Inc. and resident of San Juan, Puerto Rico, who is personally known by me,

In Guaynabo, Puerto Rico, this 2^{5} day of May of 2025.

Affidavit Num: _ 3931 -





CASH POSITION REPORT

Case No: 22-00006 Commissioner: NATALIA I. ZEQUEIRA DIAZ Trustee Name: WIGBERTO LUGO-MENDER OCIF - Commissioner

Case Name: EURO PACIFIC INTL BANK INC Date of Order for Liquidation: 6/30/2022

For Period Ending: 03/31/2025 Claims Date: Pending

Pint	1	2	3	4	5	6	7
First Name - USD	Bank or Sub-Account Description						Comments or Details on Liquidation
2. Pires Baris Pub Cearl - UBD			Liquidation Order Date	Liquidation			
Personal - Filtre 2014	1. First Bank - USD	685,081.80	685,081.80	\$0.00	\$0.00	\$685,081.80	Administered - Received by the Trustee
Bereach-CBP 107,922,00	2. First Bank Petty Cash - USD	4,943.19	4,943.19	\$0.00	\$0.00	\$4,943.19	Administered - Received by the Trustee
Memorative Brishers EP9 - EUR 23(1)		,-					
0. Messachine Brokens EPS - FUR 3,419, 124 700 7. Messachine Brokens EPS - GES 113,656,000 1,376,560,54 1,376							
Interactive Browner EPS - SED 1,20,000,000 1,20,000 1,20,000,000 1,20,000 1,							Subsidiary Account
	7. Interactive Brokers EPS - GBP 1,132,650.00	1,376,580.54	1,376,580.54	\$0.00	1,376,580.54	\$0.00	Transferred to Purchaser
Transferred to Purchaser 1,	8. Interactive Brokers EPS - USD	10,231,783.87	10,231,783.87	\$0.00	10,231,783.87	\$0.00	Transferred to Purchaser
	9. Interactive Brokers EPS - AUD 483,630.00	333,492.12	333,492.12	\$0.00	333,492.12	\$0.00	Transferred to Purchaser
	10. Interactive Brokers EPS - CAD 1,629,152.00	1,265,557.37	1,265,557.37	\$0.00	1,265,557.37	\$0.00	Transferred to Purchaser
1. Interactive Broken EPS - IVE V10,038,000	11. Interactive Brokers EPS - PLN 143	31.83	31.83	\$0.00	31.83	\$0.00	Transferred to Purchaser
	12. Interactive Brokers EPS - NZD 8500	5,304.87	5,304.87	\$0.00	5,304.87	\$0.00	Transferred to Purchaser
14. Interactive Brokers EPS - KPK 93,760.00 3,919.31 3,919.3	13. Interactive Brokers EPS - JPY 100,383.00	739.08	739.08	\$0.00	739.08	\$0.00	Transferred to Purchaser
15. Interactive Brokers EPS - FRC 3U,700.00 3,919.93 3,919.9	14. Interactive Brokers EPS - CHF 71,139.00	74,452.12	74,452.12	\$0.00	74,452.12	\$0.00	Transferred to Purchaser
1. Interactive Brokers EPS - SeCP - 10.1-0.0 38,369.97 36,369.97 36,369.97 36,000 36,369.97 36,000 36,369.97 36,000 36,369.97 36,000 36,369.97 36,000 36,369.97 36,000 36,369.97 36,000 36,369.97 36,000 36,369.97 36,000 36,369.97 36,000 36,369.97 36,000 36,369.97 36,000 36,369.97 36,000 36,369.97 36,000 36,369.97 36,000	15. Interactive Brokers EPS - HKD 30,760.00	3,919.93	3,919.93	\$0.00	3,919.93	\$0.00	Transferred to Purchaser
18. Interactive Brokers EPS - NOK 4,981.00 505.44 505.44 500.0 505.44 500.0 505.44 500.0 505.44 500.0 505.44 500.0 505.44 500.0 505.44 500.0	16. Interactive Brokers EPS - SEK -104.00	(10.20)	-	\$0.00	-	\$0.00	Transferred to Purchaser
19. Interactive Brokers EPS - RUB 5,457.00	17. Interactive Brokers EPS - SGD 50,549.00	36,360.97	36,360.97	\$0.00	36,360.97	\$0.00	Transferred to Purchaser
15	18. Interactive Brokers EPS - NOK 4,981.00	505.44	505.44	\$0.00	505.44	\$0.00	Transferred to Purchaser
24.51 1.0 1.	19. Interactive Brokers EPS - RUB 5,457.00	69.10	69.10	\$0.00	69.10	\$0.00	Transferred to Purchaser
2.1 Interactive Brokers EPIB - UR9 9,63.00 104,549.10 104,349.10 104,349.10 30.00 104,349.10 30.00 104,349.10 30.00 104,349.10 30.00 104,349.10 30.00 104,349.10 30.00 104,349.10 30.00 104,349.10 30.00 104,349.10 30.00 104,349.10 30.00 3	20. Interactive Brokers EPS - ZAR 410	24.51	24.51	\$0.00	24.51	\$0.00	Transferred to Purchaser
22. Interactive Brokers EPF - USD	21. Interactive Brokers EPIB - EUR 99,653.00	104,349.10	104,349.10	\$0.00	104,349.10	\$0.00	Account of APA
24. Saxo - EUR 7,241.00	22. Interactive Brokers EPIB - USD	421,745.27	421,745.27	\$0.00	421,745.27	\$0.00	Account of APA
25. Saxo - GBP 22,070.00							Transferred to Purchaser
26. Saxo - USD 35,091.95 35,091.95 \$0.00 35,091.95 \$0.00 35,091.95 \$0.00 Subsidiary Account Transferred to Purchaser Account Transferred to Purchaser Subsidiary Account Transferred to Purchaser Account Transferred to Pur		,			·		Transferred to Purchaser
27. Sax		·	·				Transferred to Purchaser
28. Saxo - CAD 7,202.00		35,091.95	35,091.95	\$0.00	35,091.95		Transferred to Purchaser
29. Saxo - PLN 38.00	27. Saxo - AUD -68.00	(47.00)	-	\$0.00	-	\$0.00	Transferred to Purchaser
30. Saxo - NZD 250 156.03 156.03 \$0.00 156.03 \$0.00 \$0.0	28. Saxo - CAD 7,202.00	5,594.91	5,594.91		5,594.91		Transferred to Purchaser
30. Saxo - NZD Z50 156.03 156.03 \$0.00 156.03 \$0.00 Transferred to Purchaser	29. Saxo - PLN 38.00	8.49	8.49	\$0.00	8.49	\$0.00	Transferred to Purchaser
32. Saxo - SEK 3,076.00 300.38	30. Saxo - NZD 250	156.03	156.03	\$0.00	156.03	\$0.00	Transferred to Purchaser
33. Saxo - NOK 13.00 34. Saxo Settlement - EUR 7,473,062.00 35. Saxo Settlement - GBP 5,938,815.00 37. Saxo Settlement - AUD 467,035.00 38. Saxo Settlement - AUD 467,035.00 39. Saxo Settlement - PLN 49,970.00 40. Saxo Settlement - PLN 49,970.00 41. Saxo Settlement - DPY 2,000,059.00 42. Saxo Settlement - DPY 2,000,059.00 43. Saxo Settlement - CHF 1,150,405.00 44. Saxo Settlement - CHF 1,150,405.00 45. Saxo Settlement - CHF 1,150,405.00 46. Saxo Settlement - SEK 24,239.00 47. CM- SEK 24,239.00 48. CM- GBP 2,132.00 49. CM- GBP 2,132.00 40. Saxo Settlement - SEC 24,239.00 40. Saxo Settlement - CHF 1,150,405.00 41. Saxo Settlement - CHF 1,150,405.00 42. Saxo Settlement - CHF 1,150,405.00 43. Saxo Settlement - CHF 1,150,405.00 44. Saxo Settlement - SEK 24,239.00 45. Saxo Settlement - SEK 24,239.00 46. Saxo Settlement - SCF 24,239.00 47. CM- SURF 166 48. CM- GBP 2,132.00 50.						•	Transferred to Purchaser
34. Saxo Settlement - EUR 7,473,062.00 7,825,195.94 7,825,195.94 \$0.00 \$0.00 35. Saxo Settlement - GBP 5,938,815.00 7,217,811.00 7,217,811.00 \$0.00 \$0.00 36. Saxo Settlement - USD 876,923.68 876,923.68 876,923.68 \$0.00 \$0.00 37. Saxo Settlement - CAD 3,110.00 2,416.00 \$0.00 \$0.00 38. Saxo Settlement - CAD 3,110.00 \$0.00 \$0.00 39. Saxo Settlement - CAD 3,110.00 \$0.00 \$0.00 39. Saxo Settlement - PLN 49,970.00 \$11,136.03 \$11,136.03 \$0.00 \$0.00 40. Saxo Settlement - NZD 63,995.00 \$9,939.65 \$0.00 \$0.00 41. Saxo Settlement - PF 2,000,059.00 \$1,4725.64 \$1,4725.64 \$0.00 \$0.00 42. Saxo Settlement - CHF 1,150,405.00 \$1,203,982.35 \$1,203,982.35 \$0.00 \$0.00 43. Saxo Settlement - CHF 1,150,405.00 \$0.00 \$0.00 \$0.00 44. Saxo Settlement - SEK 24,239.00 \$0.043,939.40 \$0.00 \$0.00 \$0.00 45. Saxo Settlement - SCK 24,239.00 \$0.043,939.40 \$0.00 \$0.00 \$0.00 46. Saxo Settlement - SCK 24,239.00 \$148,968.21 \$0.00 \$0.00 47. CM - EUR 516 \$40.81 \$40.81 \$540.81 \$0.00 \$0	32. Saxo - SEK 3,076.00	300.38	300.38	\$0.00	300.38		Transferred to Purchaser
35. Saxo Settlement - GBP 5,938,815.00 7,217,811.00 7,217,811.00 \$0.00 \$0.00 36. Saxo Settlement - USD 876,923.68 876,923.68 \$0.00 \$0.00 37. Saxo Settlement - AUD 467,035.00 322,048.64 322,048.64 \$0.00 \$0.00 38. Saxo Settlement - CAD 3,110.00 2,416.00 2,416.00 \$0.00 \$0.00 39. Saxo Settlement - PLN 49,970.00 11,136.03 11,136.03 \$0.00 \$0.00 40. Saxo Settlement - NZD 63,995.00 39,939.65 39,939.65 \$0.00 \$0.00 41. Saxo Settlement - JPY 2,000,059.00 14,725.64 14,725.64 \$0.00 \$0.00 42. Saxo Settlement - CHF 1,150,405.00 1,203,982.35 1,203,982.35 \$0.00 \$0.00 43. Saxo Settlement - FK 24,239.00 30,433.94 \$0.00 \$0.00 44. Saxo Settlement - SGD 153,704.00 110,562.44 110,562.44 \$0.00 \$0.00 45. Saxo Settlement - SGD 153,704.00 148,968.21 148,968.21 \$0.00 \$0.00 46. Saxo Settlement - NOK 1,467,918.00 148,968.21 148,968.21 \$0.00 \$0.00 47. CM - EUR 516 540.81 540.81 540.81 \$0.00 \$0.00 48. CM - GBP 2,132.00 2,591.72 2,591.72 2,591.72 \$0.00 \$0.00 Trapped Cash - Not Collected						\$0.00	
37. Saxo Settlement - AUD 467,035.00 322,048.64 322,048.64 \$0.00 \$0.00 38. Saxo Settlement - CAD 3,110.00 2,416.00 2,416.00 \$0.00 \$0.00 39. Saxo Settlement - PLN 49,970.00 11,136.03 \$0.00 \$0.00 \$0.00 40. Saxo Settlement - NZD 63,995.00 39,939.65 \$0.00 \$0.00 \$0.00 41. Saxo Settlement - JPY 2,000,059.00 14,725.64 14,725.64 \$0.00 \$0.00 42. Saxo Settlement - CHF 1,150,405.00 1,203,982.35 1,203,982.35 \$0.00 \$0.00 43. Saxo Settlement - SEK 24,239.00 2,366.63 \$0.00 \$0.00 44. Saxo Settlement - SEK 24,239.00 2,366.63 \$0.00 \$0.00 45. Saxo Settlement - SGD 153,704.00 110,562.44 110,562.44 \$0.00 \$0.00 46. Saxo Settlement - NOK 1,467,918.00 148,968.21 \$0.00 \$0.00 \$0.00 47. CM - EUR 516 540.81 540.81 540.81 \$0.00 \$0.00 Trapped Cash	35. Saxo Settlement - GBP 5,938,815.00	7,217,811.00	7,217,811.00	\$0.00	\$0.00		
39. Saxo Settlement - PLN 49,970.00 11,136.03 11,136.03 \$0.00 \$0.00 40. Saxo Settlement - NZD 63,995.00 39,939.65 39,939.65 \$0.00 \$0.00 41. Saxo Settlement - JPY 2,000,059.00 14,725.64 14,725.64 \$0.00 \$0.00 42. Saxo Settlement - CHF 1,150,405.00 1,203,982.35 1,203,982.35 \$0.00 \$0.00 43. Saxo Settlement - HKD 238,818.00 30,433.94 \$0.00 \$0.00 \$0.00 45. Saxo Settlement - SEK 24,239.00 2,366.63 \$0.00 \$0.00 \$0.00 45. Saxo Settlement - SGD 153,704.00 110,562.44 110,562.44 \$0.00 \$0.00 46. Saxo Settlement - NOK 1,467,918.00 148,968.21 \$0.00 \$0.00 47. CM - EUR 516 540.81 540.81 540.81 \$0.00 48. CM - GBP 2,132.00 2,591.72 2,591.72 2,591.72 \$0.00	37. Saxo Settlement - AUD 467,035.00	322,048.64	322,048.64	\$0.00	\$0.00		
40. Saxo Settlement - NZD 63,995.00 39,939.65 39,939.65 \$0.00 \$0.00 \$19,425,427.89 Currencies Converted and received in 3 transfers 41. Saxo Settlement - JPY 2,000,059.00 14,725.64 14,725.64 \$0.00 \$0.00 42. Saxo Settlement - CHF 1,150,405.00 1,203,982.35 \$0.00 \$0.00 43. Saxo Settlement - HKD 238,818.00 30,433.94 \$0.00 \$0.00 44. Saxo Settlement - SEK 24,239.00 2,366.63 2,366.63 \$0.00 \$0.00 45. Saxo Settlement - NOK 1,467,918.00 110,562.44 110,562.44 \$0.00 \$0.00 46. Saxo Settlement - NOK 1,467,918.00 148,968.21 148,968.21 \$0.00 \$0.00 47. CM - EUR 516 540.81 540.81 \$540.81 \$0.00 \$0.00 \$0.00 Trapped Cash - Not Collected 48. CM - GBP 2,132.00 2,591.72 2,591.72 \$0.00 \$0.00 Trapped Cash - Not Collected							Funds Received on Nov 2023
42. Saxo Settlement - CHF 1,150,405.00 1,203,982.35 1,203,982.35 \$0.00 43. Saxo Settlement - HKD 238,818.00 30,433.94 \$0,00 \$0.00 44. Saxo Settlement - SEK 24,239.00 2,366.63 2,366.63 \$0.00 \$0.00 45. Saxo Settlement - SGD 153,704.00 110,562.44 110,562.44 \$0.00 \$0.00 46. Saxo Settlement - NOK 1,467,918.00 148,968.21 148,968.21 \$0.00 \$0.00 47. CM - EUR 516 540.81 540.81 540.81 \$0.00 \$0.00 Trapped Cash - Not Collected 48. CM - GBP 2,132.00 2,591.72 2,591.72 2,591.72 \$0.00 \$0.00 Trapped Cash - Not Collected	40. Saxo Settlement - NZD 63,995.00	39,939.65	39,939.65	\$0.00	\$0.00	\$19,425,427.89	
43. Saxo Settlement - HKD 238,818.00 30,433.94 30,433.94 \$0.00 44. Saxo Settlement - SEK 24,239.00 2,366.63 2,366.63 \$0.00 45. Saxo Settlement - SGD 153,704.00 110,562.44 110,562.44 \$0.00 46. Saxo Settlement - NOK 1,467,918.00 148,968.21 \$0.00 47. CM - EUR 516 540.81 540.81 \$0.00 48. CM - GBP 2,132.00 2,591.72 2,591.72 \$0.00 \$0.00 Trapped Cash - Not Collected							
45. Saxo Settlement - SGD 153,704.00 110,562.44 110,562.44 \$0.00 \$0.00 46. Saxo Settlement - NOK 1,467,918.00 148,968.21 148,968.21 \$0.00 \$0.00 47. CM - EUR 516 540.81 540.81 \$0.00 \$0.00 \$0.00 Trapped Cash - Not Collected 48. CM - GBP 2,132.00 2,591.72 2,591.72 2,591.72 \$0.00 \$0.00 Trapped Cash - Not Collected	43. Saxo Settlement - HKD 238,818.00	30,433.94	30,433.94	\$0.00	\$0.00		
46. Saxo Settlement - NOK 1,467,918.00 148,968.21 148,968.21 \$0.00 47. CM - EUR 516 540.81 540.81 540.81 \$0.00 \$0.00 Trapped Cash - Not Collected 48. CM - GBP 2,132.00 2,591.72 2,591.72 \$0.00 \$0.00 Trapped Cash - Not Collected							
47. CM - EUR 516 540.81 540.81 540.81 \$0.00 \$0.00 Trapped Cash - Not Collected 48. CM - GBP 2,132.00 2,591.72 2,591.72 \$0.00 \$0.00 Trapped Cash - Not Collected							
	47. CM - EUR 516	540.81	540.81	540.81	\$0.00		
	48. CM - GBP 2,132.00 49. CM - USD	2,591.72 1,145.00	2,591.72 1,145.00	2,591.72 1,145.00	\$0.00 \$0.00		

CASH POSITION REPORT

Case No: 22-00006 Commissioner: NATALIA I. ZEQUEIRA DIAZ Trustee Name: WIGBERTO LUGO-MENDER

Case Name: EURO PACIFIC INTL BANK INC Date of Order for Liquidation: 6/30/2022

OCIF - Commissioner

For Period Ending: 03/31/2025 Claims Date: Pending


1	2	3	4	5	6	7
Bank or Sub-Account Description	Liquidation Order / Net Cash Values	Est Cash Value at Liquidation Order Date	Account Pending Liquidation	Sale/Funds Not Part of Liquidation	Sale/Funds Received by Receiver	Comments or Details on Liquidation
50. CM EPCS - EUR 403,844.00	422,873.30	422,873.30	422,873.30	\$0.00	\$0.00	Subsidiary Account Transferred to Purchaser
51. CM EPCS - GBP 686.00	833.20	833.20	833.20	\$0.00	\$0.00	Subsidiary Account Transferred to Purchaser
52. CM EPCS - USD	168,801.08	168,801.08	168,801.08	\$0.00	\$0.00	Subsidiary Account Transferred to Purchaser
53. Novo Banco - EUR	17,562,704.47	17,562,704.47	\$0.00	\$0.00		Funds Received on Aug 1, 2024
54. Novo Banco - GBP	3,356,368.02	3,356,368.02	\$0.00		\$23 733 530 42	Currencies converted andd received in
55. Novo Banco - PLN	504,124.05	504,124.05	\$0.00		Ψ20,100,000.42	one transaction
56. Novo Banco - CHF	829,595.19	829,595.19	\$0.00	\$0.00		
57. Mizuho - JPY 373,814.00	2,752.24	2,752.24	2,752.24	\$0.00	\$0.00	Trapped Cash - Not Collected
58. Sensus/GBE Trading - EUR 432,576.00	452,959.16	452,959.16	\$0.00	452,959.16	\$0.00	Subsidiary Account Transferred to Purchaser
59. Sensus/GBE Trading - USD	477,260.00	477,260.00	\$0.00	477,260.00	\$0.00	Subsidiary Account Transferred to Purchaser
60. Sensus/GBE Wallet - EUR 31,366.00	32,843.62	32,843.62	\$0.00	32,843.62	\$0.00	Subsidiary Account Transferred to Purchaser
61. BOSVG - USD	59.97	59.97	\$0.00	\$0.00	\$59.97	Funds were not Received by the Trustee Disbursed to Global Corporate Staffing
62. BOSVG - XCD 198,909.00	74,497.63	74,497.63	\$0.00	\$0.00	\$74,497.63	in Transition of Liquidation Expenses
63. Silver Bullion PTE Ltd - USD	2,463,810.19	2,463,810.19	\$0.00	\$0.00	\$4.131.221.66	EPIB PM Owned Sold and Proceeds
64. Precious Metals - USD	3,802,169.54	3,802,169.54	\$0.00	\$0.00	Φ4,131,221.00	Received on Jan 5, 2023
65. First Bank MC Settlement Account	520.82	520.82	\$0.00	\$0.00	\$520.82	Administered - Received by the Trustee
66. First Bank - Capital Account	249,900.77	249,900.77	\$0.00	\$0.00	\$249,900.77	Administered - Received by the Trustee
67. First Bank Certificate of Deposit Account	300,923.14	300,923.14	\$0.00	\$0.00	\$308,131.73	Received Confirmation on Aug 29, 2024 Administered - Received by the Trustee
INT. Post-Petition Interest Deposits	\$0.00	\$0.00	\$0.00	\$0.00	\$518,896.92	Interest Earned During Liquidation Process

TOTALS 68,660,646.27 68,660,703.47 1,080,538.22 19,938,956.32 49,132,212.80

Precious Metals inventory once held by EPIB in custody were transferred to the Purchaser on account of the Joint Order and the Voluntary Plan of Liquidation. Said inventory was never managed by the Trustee.

Trustee Signature: /s/ WIGBERTO LUGO-MENDER Date: 5-1-2025

WIGBERTO LUGO-MENDER 100 CARR 165 STE 501 GUAYNABO, PR 00968-8052 787-707-0404



Register: Axos Bank - Silver Bullion From 12/31/2024 through 03/31/2025 Sorted by: Date, Type, Number/Ref

Date	Number	Payee	Account	Memo	Payment	C	Deposit	Balance
12/31/2024			Interest Income	Interest Earned		X	2,776.44	1,692,549.14
01/07/2025	1120	Lugo Mender Group,	Accounts Payable	Receiver-Trust	8,145.90			1,684,403.24
01/07/2025	1121	Lugo Mender Group,	Accounts Payable	Receiver-Trust	5,532.75			1,678,870.49
01/23/2025	1122	Edge Legal US LLC	Professional Fees	Legal Services	1,248.75			1,677,621.74
02/02/2025			Interest Income	Interest Earned			3,044.98	1,680,666.72
02/04/2025		Refinitiv US LLC	Banking Support System	Compliance Sy	2,240.00			1,678,426.72
02/06/2025	1123	Lugo Mender Group,	Accounts Payable	Receiver - Trus	10,091.60			1,668,335.12
02/06/2025	1124	Lugo Mender Group,	Accounts Payable	Receiver - Trus	12,237.24			1,656,097.88
02/10/2025		Departamento de Hac	Withholding Tax	Services Rende	1,419.85			1,654,678.03
02/19/2025	1125	Edge Legal US LLC	Professional Fees	Legal Services	1,177.50			1,653,500.53
03/02/2025			Interest Income	Interest Earned			2,552.14	1,656,052.67
03/07/2025	1126	Lugo Mender Group,	Accounts Payable	Receiver - Trus	11,969.40			1,644,083.27
03/07/2025	1127	Lugo Mender Group,	Accounts Payable	Receiver - Trus	11,215.67			1,632,867.60
03/13/2025		Departamento de Hac	Withholding Tax	Services REnd	2,467.80			1,630,399.80
03/31/2025			Interest Income	Interest Earned			2,605.57	1,633,005.37
							,	× × × · · · · ·

Register: Axos Bank Saxo Settlement From 12/31/2024 through 03/31/2025 Sorted by: Date, Type, Number/Ref

Date	Number	Payee	Account	Memo	Payment C	Deposit	Balance
							_
12/31/2024	1		Interest Income	Interest Earned	X	32,078.12	19,584,232
02/02/2025	5		Interest Income	Interest Earned		35,443.65	19,619,676
03/02/2025	5		Interest Income	Interest Earned		30,123.70	19,649,799
03/31/2025	5		Interest Income	Interest Earned		31.248.30	19.681.048

Register: Axos Novo Banco - USD From 12/31/2024 through 03/31/2025 Sorted by: Date, Type, Number/Ref

Date	Number	Payee	Account	Memo	Payment C	Deposit	Balance
12/31/202	4		Interest Income	Interest Earned	X	39,192.29	23,927,554
02/02/202	5		Interest Income	Interest Earned		43,304.22	23,970,858
03/02/202	5		Interest Income	Interest Earned		36,804.42	24,007,662
03/31/202	5		Interest Income	Interest Earned		38,178.44	24,045,841

Register: First Bank

From 12/31/2024 through 03/31/2025 Sorted by: Date, Type, Number/Ref

DateNumberPayeeAccountMemoPaymentCDepositBalance12/31/2024Bank Service ChargesPaper Statemen...3.33X17,072.32



03/31/25

00000676 FFBPRR0401250614320R 2 100000000

EURO PACIFIC INTL BANK INC



BEGINNING BALANCE	DEPOSIT	S / OTHER CREDITS	CHECKS / OTHER DEBITS		SERVICE	ENDING BALANCE
	NUMBER	AMOUNT CREDITED	NUMBER	AMOUNT DEBITED	CHARGES	ENDING BALANCE
2,156,016.50	0	0.00	0	0.00	0.00	2,156,016.50





03/31/25

00001577 FFBPRR0401250614320R 2 100000000

EURO PACIFIC INT BANK INC

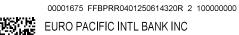


BEGINNING BALANCE	DEPOSIT	S / OTHER CREDITS	CHECK	S / OTHER DEBITS	SERVICE	ENDING DALANCE	
BEGINNING BALANCE	NUMBER	AMOUNT CREDITED	NUMBER	AMOUNT DEBITED	CHARGES	ENDING BALANCE	
249,900.77	0	0.00	0	0.00	0.00	249,900.77	





03/31/25





DECINING DALANCE	DEPOSIT	S / OTHER CREDITS	CHECK	S / OTHER DEBITS	SERVICE	ENDING BALANCE
BEGINNING BALANCE	NUMBER	AMOUNT CREDITED	NUMBER	AMOUNT DEBITED	CHARGES	ENDING BALANCE
4,943.19	0	0.00	0	0.00	0.00	4,943.19





03/31/25

00001576 FFBPRR0401250614320R 2 1000000000



EURO PACIFIC INTL BANK INC

BEGINNING BALANCE	DEPOSIT	S / OTHER CREDITS	CHECK	S / OTHER DEBITS	SERVICE	ENDING DALANCE	
BEGINNING BALANCE	NUMBER	AMOUNT CREDITED	NUMBER	AMOUNT DEBITED	CHARGES	ENDING BALANCE	
520.82	0	0.00	0	0.00	0.00	520.82	



Balance


/ /

Current Balance

\$310,073.38

Sincerely;





Invoice No.	Check Date	Check No	Particulars	Gross Amount
02747	16-Nov-22	295	Trustee / Receiver June 29 - 30, 2022	2,850
02749	16-Nov-22	295	Trustee / Receiver July 01 - 31, 2022	9,150
02758	16-Nov-22	295	Trustee / Receiver Aug 01 - 31, 2022	8,070
02782	12-Jan-23	297	Trustee / Receiver Sep 01 - 30, 2022	15,085
02799	12-Jan-23	297	Trustee / Receiver Oct 01 - 31, 2022	9,425
02847	9-Feb-23	298	Trustee / Receiver Nov 01 - 30, 2022	8,222
02872	14-Mar-23	301	Trustee / Receiver Dec 01 - 31, 2022	9,420
02897	11-Apr-23	304	Trustee / Receiver Jan 01 - 31, 2023	10,518
02925	3-May-23	306	Trustee / Receiver Feb 01 - 28, 2023	10,481
02956	8-Jun-23	315	Trustee / Receiver Mar 01 - 31, 2023	12,372
02975	3-Oct-23	7554	Trustee / Receiver Apr 01 - 30, 2023	13,956
03016	15-Feb-24	1100	Trustee / Receiver May 01 - 31, 2023	17,280
03090	7-May-24	1101	Trustee / Receiver June 01 - 30, 2023	16,198
03091	7-May-24	1102	Trustee / Receiver July 01 - 31, 2023	18,096
03120	9-Jul-24	1106	Trustee / Receiver August 01 - 31, 2023	13,694
03121	9-Jul-24	1107	Trustee / Receiver September 01 - 30, 2023	16,343
03122	12-Aug-24	1109	Trustee / Receiver October 01 - 31, 2023	16,957
03163	12-Aug-24	1110	Trustee / Receiver November 01 - 30, 2023	13,260
03185	9-Sep-24	1111	Trustee / Receiver December 01 - 31, 2023	14,904
03265	3-Oct-24	1113	Trustee / Receiver January 01 - 31, 2024	16,202
03266	4-Nov-24	1115	Trustee / Receiver February 01 - 29, 2024	13,692
03267	7-Jan-25	1120	Trustee / Receiver March 01 - 31, 2024	8,551
03268	7-Jan-25	1121	Trustee / Receiver April 01 - 30, 2024	6,148
03313	6-Feb-25	1123	Trustee / Receiver May 01 - 31, 2024	11,124
03343	6-Feb-25	1124	Trustee / Receiver Jun 01 - Jul 31, 2024	13,554
03364	7-Mar-25	1126	Trustee / Receiver Aug 01 - 31, 2024	13,266
03381	7-Mar-25	1127	Trustee / Receiver Sep 01 - 30, 2024	12,300
03395	9-Apr-25	1131	Trustee / Receiver Oct 01 - 31, 2024	26,900
03423			Trustee / Receiver Nov 01 - 30, 2024	17,980
03434			Trustee / Receiver Dec 01-31, 2024	13,440
03456			Trustee / Receiver Jan 01-31, 2025	13,218
03495			Trustee / Receiver Feb 01-28, 2025	7,903
03518			Trustee / Receiver Mar 01-31, 2025	3,820
Total Billed from Appointment Date to March 31, 2025				414,375
Total Paid from Appointment Date to March 31, 2025				358,015
	02747 02749 02749 02758 02782 02799 02847 02872 02897 02925 02956 02975 03016 03090 03091 03120 03121 03122 03163 03185 03265 03266 03267 03268 03313 03343 03364 03381 03395 03423 03434 03456 03495 03518	02747 16-Nov-22 02749 16-Nov-22 02758 16-Nov-22 02782 12-Jan-23 02799 12-Jan-23 02847 9-Feb-23 02872 14-Mar-23 02897 11-Apr-23 02995 3-May-23 02975 3-Oct-23 03016 15-Feb-24 03090 7-May-24 03109 9-Jul-24 03121 9-Jul-24 03121 9-Jul-24 03121 9-Jul-24 03122 12-Aug-24 03163 12-Aug-24 03163 12-Aug-24 03163 9-Sep-24 03265 3-Oct-24 03266 4-Nov-24 03266 4-Nov-24 03267 7-Jan-25 03268 7-Jan-25 03268 7-Jan-25 03343 6-Feb-25 03343 6-Feb-25 03343 7-Mar-25 03343 7-Mar-25 03343 03456 03495 03518	02747 16-Nov-22 295 02749 16-Nov-22 295 02758 16-Nov-22 295 02782 12-Jan-23 297 02799 12-Jan-23 297 02847 9-Feb-23 298 02872 14-Mar-23 301 02897 11-Apr-23 304 02925 3-May-23 306 02956 8-Jun-23 315 02975 3-Oct-23 7554 03016 15-Feb-24 1100 03090 7-May-24 1101 03091 7-May-24 1102 03120 9-Jul-24 1106 03121 9-Jul-24 1107 03122 12-Aug-24 1109 03163 12-Aug-24 1110 03185 9-Sep-24 1111 03265 3-Oct-24 1113 03266 4-Nov-24 1115 03267 7-Jan-25 1120 03268 7-Jan-25 1120 03268 7-Jan-25 1121 03313 6-Feb-25 1123 03343 6-Feb-25 1124 03364 7-Mar-25 1126 03381 7-Mar-25 1126 03381 7-Mar-25 1127 03395 9-Apr-25 1131 03423 03434 03456 03495 03518	16-Nov-22 295

56,360

Billed and Not Paid